

PRESENTATION ITEMS

- 1. Measure G & Q Quarterly Reports
- 2. Summer Classroom Renovation & Small Projects Update





Measure G & Q Quarterly Report Highlights

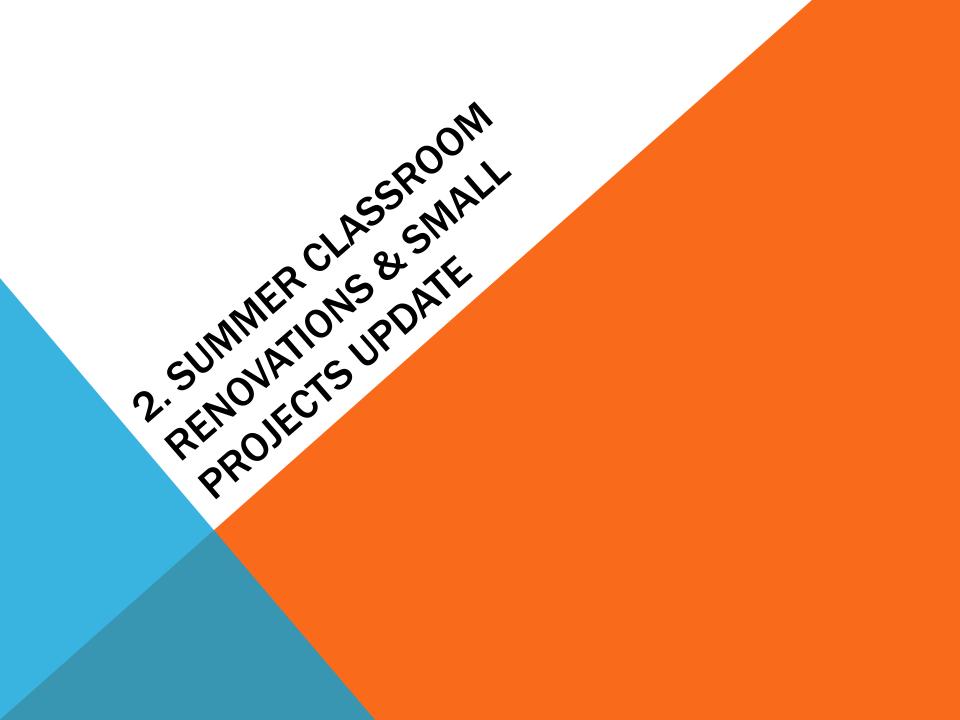
- Report highlight program and project progress and expenditures period of April 1, 2015 June 30, 2015
- Major Program Level Completed Activities:
 - Districtwide Tree Removal Plan
 - Furniture, Fixtures & Equipment Standards
 - VV Biotechnology and VJ Autotechnology
 - Environmental Documents Approval
 - Approval of the Measure Q Small, Local and Diverse Business Program



Measure G & Q Quarterly Report Highlights

- Financial Summary (Section 7):
 - Cumulative total of \$34.1M paid through June 30, 2015
 - For this financial period, expenditures totaled \$4.9M
 - All project budgets are based on the Board of Trustees approved Measure Q Bond Spending Plan as of March 4, 2015
- Major Fairfield, Vacaville and Vallejo Campus Project Level Activities





- Classroom renovations and small capital projects, in small increments, improve the overall student environments
- Summer 2015 completed projects include a number of classroom renovations including a major Building 800 classroom upgrade as part of the first phase of the 21st Century Technology Classroom Initiative

Building 1600 Rooms 1635 and 1638 classroom conversions



Building 1600 Rooms 1635 and 1638 classroom conversions



Portable Classrooms to provide classroom spaces for Middle College High

School and other departments




Portable Classrooms to provide classroom spaces for Middle College High

School and other departments



Building 1800 Classroom improvements to accommodate B1200 swing space needs and Mechatronic program space reconfigurations



Energy Efficiency Projects (Phase 2):

- Buildings 100, 500, 700, 1400 and 1600 affected
- All buildings completed on schedule in time for fall semester start



SOLANO ATHLETICS LONG-TERM PLAN

- I. Overview
- II. Educational Master Plan
- **III.** Athletics Facilities Plan
- IV. Title IX Federal Law
- V. Expenses Direct/Indirect
- VI. Revenues Direct/Indirect

Presented by: Erik Visser & Leigh Sata August 19, 2015

OVERVIEW

Intercollegiate Sports Solano Community College

2017-2018 Baseball Field

2016-2017 ★ Add Women's Tennis Softball Field Swimming Pool **2018-2019** Football/Soccer Stadium Football Practice Tennis Courts Sand Volleyball 2019-2020 Restoration Football

Add Women's Sport

2020-2021 ★ Add Men's Soccer ★ Add Women's Sport

SOLANO EDUCATIONAL MASTER PLAN July 2014



Link resources allocations to solutions that address SCC Goals and Strategies. (Enrollment Blitz)

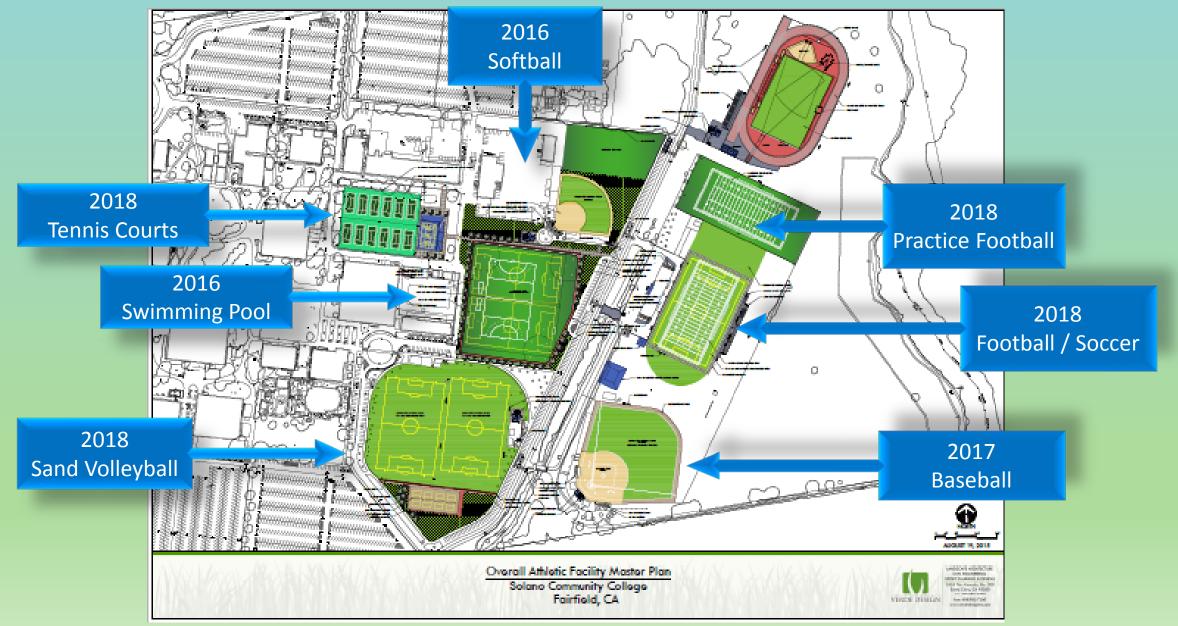


Strengthen Community Partnerships Utilize students in academic and co-curricular programs as ambassadors to the Community

Goal	
H.7	

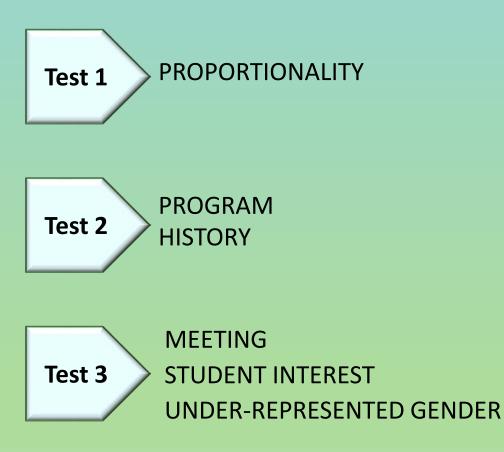
Connect Students to College Community Provide resources and services that reflect the educational financial, and social needs of SCC students

OVERALL ATHLETIC FACILITY MASTER PLAN



IMPORTANT CONSIDERATION: TITLE IX

Federal Law Gender Equity



After adding Men's and Women's Tennis in 2016-2017, we are still compliant under Test 1

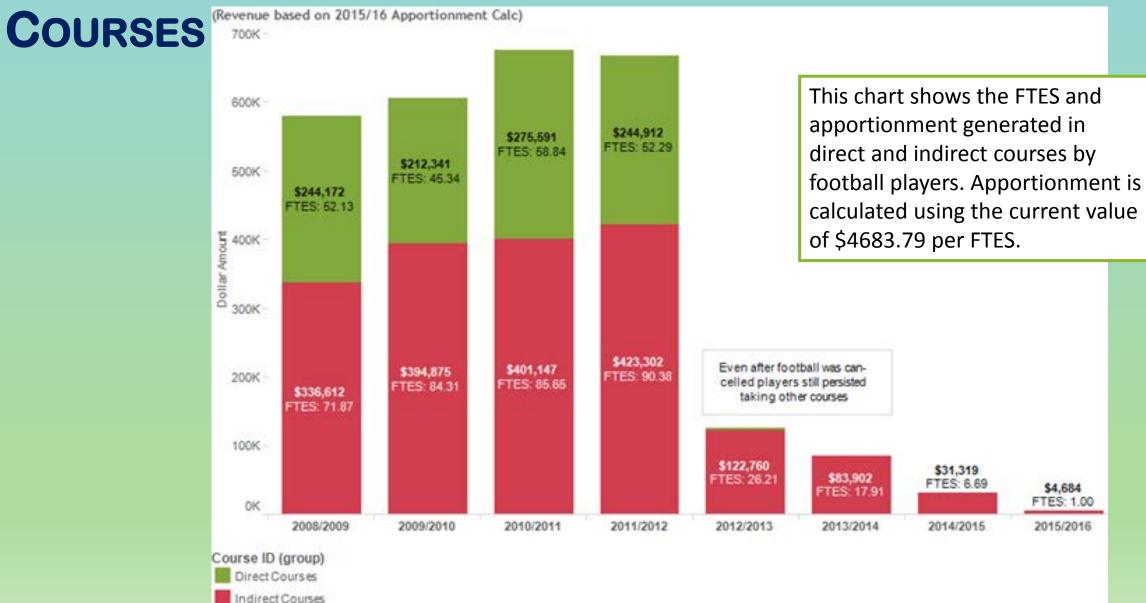
According to Zack Pelchat, Staff Attorney Office of Civil Rights -<u>When adding Football moving from Test 1 to Test 3:</u> We must have a plan in place to add a women's program <u>simultaneously</u>, based on student interest, club sports on campus, feeder schools/high schools. Cross Country, Water Polo, Sand Volleyball (emerging sport)

Additional Gender Equity Compliance Issue: Impact of Football on existing programs, staffing/coaching (ratio, quality)

DIRECT EXPENSES - FOOTBALL

	Start Up	Annual				
	2018-19	2019-20 Forward				
Coaching Staff – Full Time Head & Asst. Coaches	\$ 200,000.00	\$ 200,000.00				
Part time Coaches (6-8)	\$ 40,000.00	\$ 40,000.00				
Support Staff:						
Athletic Trainer (Additional Hours)	\$ 10,000.00	\$ 10,000.00				
Academic Counselor	\$ 26,000.00	\$ 26,000.00				
Equipment (Field Equipment, Uniforms)	\$ 120,779.00	\$ 30,000.00				
Operating Expenses (Travel, Game Manegement, Dues)	\$ 38,100.00	\$ 38,100.00				
Insurance	\$ 32,546.00	\$ 32,546.00				
Total Expenses	\$ 467,425.00	\$ 376,646.00				
Additional Direct District Expenses (50% Law)	\$ 104,000.00	\$ 104,000.00				
Total Direct Expenses	\$ 571,425.00	\$ 471,000.00				
INDIRECT EXPENSES						
Cost for Delivery of Indirect Courses	ТВА	ТВА				
Addition of Women's Intercollegiate Program	ТВА	ТВА				

APPORTIONMENT REVENUE FOR DIRECT & INDIRECT



ADDITIONAL REVENUE

- Ticket Sales
- Booster Contributions
- Signage Stadium
- Community Support/Fundraising

ADDITIONAL INDIRECT REVENUE

 Additional FTES through football community (friends/family/relatives) from Fairfield, Vallejo, Napa

How to pay for the additional facilities scope:

- Discussion with Banker, Ivory Li, Piper-Jaffrey
- New information regarding the Series C bond sale
- Potential \$20M additional funding available
- Higher Assessed Values in County than anticipated in June 2013
- Assumes sale rate below Prop 39 allowable (18.99 vs 25 per 100)

ASSUMPTIONS:

- Football returns in four years
- Address "come back" projects for existing athletics programs before spending on football-related facilities
- Project requests will focus on "must have" vs. "like to have"

COMPETING INTEREST FOR THE ADDITIONAL FUNDS:

- Aeronautics Project (\$15M)
- FFE in existing classrooms (\$8.7M)
- Campus-wide Signage (tbd)
- Other?

A FEW WAYS TO THINK ABOUT PRIORITIZING:

- Impact on Student Success and "bang for buck"
- FTES generating?
- Community Building?

CASH FLOW DIAGRAM (RESERVE + ADDT'L FUNDING): *DRAFT VERSION

Date:	Scope:	Project \$:	Reserve:	
	Current Reserve		\$3.5M	
2016-17	Softball (outfield, bleachers, fence, ticket booth, scoreboard)	\$1.3M	\$2.2M	
	Pool (scoreboard)			
	Child Development & Family Services (blinds and kitchen)	\$200K	\$2.0M	
	Aeronautics Infrastructure	\$1.0M	\$1.0M	
2017-18	Series C Bond Sale (August) – additional funds available	\$20.0M	\$21.0M*	
	Baseball (infield fieldturf, outfield incl irrig, scoreboard)	\$2.5M	\$18.5M	
	Sand Volleyball			
	Aeronautics Design and Infrastructure	\$1.0M	\$17.5M	
2018-19	Tennis (resurface and lights)	\$4.5M	\$13.0M	
	Soccer			
	Football Stadium Improvements			
	Aeronautics Building	\$12.5M	500K	
2019-20	Multi-Purpose Athletic Field (\$7.5M)	No Funding Availa	No Funding Available until 2025	
	Football Practice Field			
2020-21	Field House (\$5.3M)	No Funding Availa	No Funding Available until 2025	
2025	Bond Sale Series D	\$60.0M		
2032	Bond Sale Series E	\$78.0M		

*Due to contingencies within the projects, additional "reversion funding" may be available

SHARED GOVERNANCE FEEDBACK:

- Feedback from Shared Governance was mixed
- Some questioned whether athletics should be prioritized over academics
- Some noted that athletics received a fair share of Measure G funds
- Some noted that the August 2014 Education & Facilities Master Plans do not specifically address athletics

CONCERNS:

- Reserve spending too quickly
- Escalation not accounted for in the athletics estimates
- Series D not available until 2025, potentially creating a gap in construction of two to three years

CONSIDERATIONS FOR THE BOARD:

- The bond language states that Measure Q funds may be used for athletics (see Exhibit B, "Projects")
- But, should athletics take precedent over other priorities?
- Is the return of football about FTES generation or about Community Building, or both?

